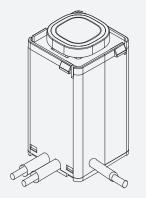
🗢 KASTA Installation Instructions



Smart Switch Relay Mechanism

Product Code: RM1440BH-W

APP Installation

Visit www.kasta.com.au or your app store to download the free KASTA app. iOS: requires iOS 9.0 or later. Android: requires Android 4.4 or later. Devices must support Bluetooth 4.0



Important Safety Information

•This product must be installed by a licensed electrician in accordance with all the require ments of AS/NZS 3000 (current edition) and other relevant Standards and Regulations. •Electricity MUST be disconnected prior to

- installation. Failure to do so may result in serious injury and or loss of life.
- •Indoor use only. Not suitable for damp or explosive environments.
- •Complies to Australian Standards AS/NZS 60950.1:2015, AS/NZS CISPR 15.

•No user serviceable parts inside.

FEATURES

- · Relay for switching a load on and off.
- Smart functions via phone/tablet with the app such as schedules, timers, scenes and groups.
- Push Button Control.
- Fits most Australian Standard wall mech apertures.
- Simple 3 wire connection-Active in, load out and neutral.
 Integral blue backlight that can be enabled/disabled after installation.
- Multi-way load switching possible using KASTA remote switches.

FUNCTION SETUP

ON/OFF SWITCH	1 CLICK
Turns load or off.	
DELAY TO OFF	3 CLICKS*
Load automatically turns off after set time.	
PAIRING MODE	6 CLICKS
Enter pairing mode for multi-way switching. Lights will pulse.	
BACKLIGHT ON/OFF	7 CLICKS
Disables or enables backlight on button.	
FACTORY RESET	9 CLICKS
Restores all settings back to factory.	

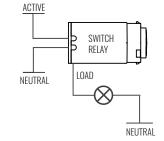
*If successful, light will pulse the number of times that the switch was clicked, indicating function.

TECHNICAL SPECIFICATIONS

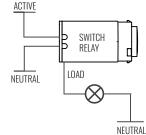
Operating Temp: -20°c to 40°c	
Supply: 220-240V AC 50Hz	
Load: 480W	
Thermal Derating: 25°c to 40° (480W-100 W)	

CONNECTION DIAGRAM

ONE WAY SWITCHING



MULTI-WAY SWITCHING





*Maximum 8 Remote Switches